


International Journal of Current Microbiology and Applied Sciences ISSN: 2319-7706 Volume 5 Number 6 (2016) pp. 973-989 Journal homepage: http://www.ijcmas.com



Original Research Article

http://dx.doi.org/10.20546/ijcmas.2016.506.104

Phytodiversity of Ganpur forest, Birbhum District, West Bengal, India with reference to their Medicinal properties

Nisith Ranjan Sarkar, Subrata Mondal and Sudhendu Mandal*

UGC-DRS Department of Botany, Visva-Bharati, Santiniketan- 731235, India *Corresponding author

ABSTRACT

Keywords

Phytodiversity, conservation, biodiversity, Birbhum district, Gonpur forest

Article Info

Accepted: 28 May 2016 Available Online: 10 June 2016 The present study deals with the observation on phytodiversity including its uses, distribution and occurrence to achieve the current strategic plan for biodiversity conservation. The plants are enumerated according to the alphabetical order of the plant names along with local names and their uses. During this investigation 229 plant species were collected from the forest under 81 families and 184 genera, among them 193 species belong to dicots with 70 families and 154 genera, and the 11 families 30 genera and 36 species of monocots. Local healers and healers from neighboring state like Jharkhand identified Gonpur forest as one of the major threats to vegetation and flora of the forest.

Introduction

The Birbhum district is one of the lateritic belt district of West Bengal. It is situated between 23°32'30" to 24°35"'00" North latitude and 87°5′25″ to 88°2′ longitude, total area of the district is about 4550.94 sq.km (5.10% of the state area). The climate of Birbhum district may be said "dry sub-humid mega thermal" (Thornthwaite. 1948). Maximum temperature rise up to 44°c-46°c during April-May and goes down to 6°-7°c during December-January. Rainfall is moderate, maximum of 350 mm during July. The present study area Ganpur forest range 24°04'37.0"situated between 24°04'37.5" latitude and 087°40'59.1" to 087°41'004" longitude.

It is one of the most species rich forests in this district that is still unexplored. Few scattered works on the flora of Birbhum district have been published by Basak, 1968 & 75; Guha, 1968; Basak and Guha Bakshi, 1977; Chowdhury and Mandal, 1999. Few works on ethno-medicinal plants and phytosociological study of plant species has been done from this district (Rahman and Mandal, 1999; Bhattacharyaa et al., 2003; Rahaman et al, 2008 & 2015). The medicinal uses of plant species reported by the tribes were compared and thoroughly screened with important works such as Kirtikar and Basu (1933), Chopra et al. (1969,1956), The wealth of India(1948-1976) and Jain(1991).

It has been found that different tribal communities like Santhal, Konra, etc. live in the village named Choubata, Kanta Pahari, Oal Pahari, Kolai Pahari, Ghanga etc. attached to the forest. Various valuable medicinal plants are found here and tribal people of the surrounding area are very much familiar with those plants as they use those plants to produce their herbal medicines for treatment of various diseases. Not only that, healers from Jharkhand and the local healers come to the forest during Monsoon for harvesting huge amount of medicinally important plant specimen and sell them in the market. The plant bank reports to know the health of the forest and the uses of the plant from this forest for medicinal purposes and other purposes which are important for the benefit of humankind. This work will also document the different plant species of the from the conservation point of view.

Materials and Methods

Extensive surveys for a period of three years (April 2012 to March 2015) in the forest have been made at regular intervals. specimens were collected plant identified by using standard monographs and flora (Prain 1903, Hooker 1897) and consultation from the Visva-Bharati Herbarium (VBH), Santiniketan as well as from Central National Herbarium (CAL), Sibpur, Howrah. The collected plant specimens are properly processed and herbarium sheets have been made and preserved as herbarium specimen following the standard method (Jain and Rao, 1977). Various information regarding the uses of the plant parts have been collected on the basis of frequent interviews with the tribal guru to know the practicing indigenous knowledge of medicine and documented in the field note book and confirmed repeated at other places (Table-2). interviews

Vegetation pattern survey was carried out during April 2012 to March 2015 by laying 10m x 10m quadrates at 50 spots and was sampled through quadrates placed randomly; number of each species has been noted.

Results and Discusion

229 plant species of 81 families represented by 184 genera have been enumerated and documented in alphabetical order of the plant names (Table-1). The medicinally important plants as per information given by the Tribal Gurus are also enumerated (Table-2). Collected plant specimens are statistically classified and found 193 Dicotyledonous species under 70 families and 36 Monocotyledonous species under 11 families (Table-5). Collected species are properly processed for herbarium and labelled them properly with collection Number, Field No. etc. arranged according to the classification system of Bentham and Hooker (1887-97) and deposited in the Visva Bharati Herbarium(VBH) of Botany Department, Visva-Bharati, Santiniketan, West-Bengal, India.

Ganpur forest is dominated by Shorea (Dipterocarpaceae), robusta Gaertn.f. Madhuca indica J.F. Gmel.(Sapotaceae), Terminalia bellirica Roxb.(Combretaceae), Acacia auriculiformis (Mimosaceae) etc. most dominant families in the Eleven Gonpur forest are Fabaceae (18.75%) with 15 taxa in the first under 11 genus, followed by Acanthaceae (17.5%) with 14 taxa under 9 genus, Poaceae (20.0%) with 16 taxa under 13 genus, Euphorbiaceae (14.8%) with 12 taxa under 8 genus ,Asteraceae (13.6%) with 11 taxa under 11 genus, Rubiaceae (13.6%) with 11 taxa under 11 genus, Scrophulariaceae (11.1%) with 9 taxa under 6 genus, Caesalpiniaceae (7.4%) with 6 taxa under 3 genus, Lamiaceae (7.4%) with 6 under 5 genus, taxa

Apocynaceae (6.1%) with 5 taxa under 5 genus, Amaranthaceae (6.1%) with 5 taxa under 4 genus, Verbenaceae (6.1%)with 5 taxa under 5 genus and Convovulaceae (6.1%) also recorded 5 taxa under 4 genus (Table-3);(Fig-1). Analysis of the life form

composition shows that herbaceous taxa of 116 occupied 50.66 % of the flora, 55 taxa of trees (24.02%), 42 taxa of shrubs (18.34 %) and 16 taxa of climbers (6.99 %) (Table- 4) (Fig-2).

Table.1 Plant species enumeration of Ganpur forest, Birbhum District

Sl. No.	Scientific name of the plants	Habits	Family	Local name	Availability	Flowering& Fruiting time
1.	Abrus precatorius L.	S	Fabaceae	Kunch	Less common	AugSep.
2.	Abutilon indicum (L.) Sweet	S	Malvaceae	Bon kapas	Common	May-Aug.
3.	Acacia auriculiformis A.Cunn.ex Benth.	Т	Mimosaceae	Sonajhuri/ Akashmoni	Common	SepNov.
4.	Acacia nilotica Dellile.	T	Mimosaceae	Babla	Common	AugMar.
5.	Achyranthes aspera L.	Н	Amaranthaceae	Apang	Common	Aug-Feb.
6.	Adina cordifolia (Roxb.) Brandis.	T	Rubiaceae	Chakalta	Not common	MayAug.
7.	Aegle marmelos (L.) Correa.	T	Rutaceae	Bel	rare	AprJul.
8.	Aerva lanata (L.) Juss.ex Schult.	Н	Amaranthaceae	Jaya phul/ daya phul	Common	JulApr.
9.	Agave americana L.	S	Agavaceae	Konga	Less common	DecJan.
10.	Ageratum conyzoides Sieber ex Steud.	Н	Asteraceae	Not known	Common	JunJan.
11.	Alangium salviifolium (L.f.) Wangerin	T	Alangiaceae	Ankor	Common	MarMay
12.	Albizia lebbeck (L.) Benth.	T	Mimosaceae	Sirish	Common	AprMar.
13.	Alstonia scholaris (L.) R.Br.	T	Apocynaceae	Chhatim	Less common	DecApr.
14.	Alysicarpus monilifer (L.) DC.	Н	Fabaceae	Not known	Less common	AugApr.
15.	Amaranthus spinosus.L.	Н	Amaranthaceae	Kantanotey	common	Whole year
16.	Amaranthus viridis Pollich ex Moq.	Н	Amaranthaceae	Notey	Common	Whole year
17.	Anacardium occidentale L.	T	Anacardiaceae	Kaju badam	Less common	FebApr.
18.	Andrographis paniculata Nees.	Н	Acanthaceae	kalmegh	Common	SepDec
19.	Anisomeles ovata R.Br.	S	Lamiaceae	Apang	Less common	SepDec.
20.	Annona reticulata Vell.	T	Annonaceae	Nona-Ata	Less common	May-Jul.
21.	Antigonon leptopus Hook.&Arn.	CL	Polygonaceae	Anantalata	Common	JulNov.
22.	Argyreia nervosa (Burm.f.)Bojer	CL	Convolvulaceae	Gogul	Not common	SepJan.
23.	Aristida setaceae Retz.	Н	Poaceae	Not known	Common	SepJan.
24.	Aristolochia indica L.	Н	Aristolochiaceae	Iswarmul	Less common	JunOct.
25.	Asparagus racemosus Willd.	CL	Liliaceae	Satamuli	Common	SepOct.
26.	Azadirachta indica A.Juss.	T	Meliaceae	Neem	Common	MarMay.
27.	Barleria cristata Lam.	S	Acanthaceae	Janti	Not common	SepJan.
28.	Barleria prionitis L.	S	Acanthaceae	Kantanotey	Not common	SepApr.
29.	Bixa orellana L.	T	Bixaceae	Latkan	Less common	JulOct.
30.	Blumea oxyodonta DC.	Н	Asteraceae	Not known	Common	DecMar.
31.	Boerhavia diffusa Engehm.& A.Gray	Н	Nyctaginaceae	Punornova	Common	OctApr.
32.	Borassus flabellifer L.	T	Arecaceae	Tal	Common	Feb-Apr

33.	Borreria articularis F.N.Williams.	T	Rubiacea	Not known	Common	JulJan.
34.	Bridelia retusa Spreng.	T	Euphorbiaceae	Bhalas/ Geio	Common	AugNov.
35.	Bryophyllum calycinum Salisb.	T	Crassulaceae	patharkuchi	Not common	MarApr.
36.	Buchanania lanzan Spreng.	T	Anacardiaceae	Piyal	Less common	JanFeb.
37.	Butea monosperma (Lam.) Taub.	T	Fabaceae	Lal palash	Common	Feb-Jun.
38.	Butea superba Roxb.ex.Wild.	Н	Fabaceae	Latano-palash	Rare	FebJuly
39.	Canscora diffusa R.Br.	Н	Gentianaceae	Not known	Common	OctJan.
40.	Cardiospermum halicacabum L.	Н	Sapindaceae	Sibghul	Common	Whole year
41.	Carissa spinarum Lodd.ex.A.DC.	S	Apocynaceae	Buno karamcha	Common	MarMay.
42.	Cassia fistula L.	T	Caesalpiniaceae	Bandarlathi/A maltas	Common	AprMay
43.	Centella asiatica Urb.	Н	Apiaceae	Thankuni	Common	AprJul.
44.	Chenopodium album Bosc.ex Moq.	Н	Chenopdiaceae	Bethosak	Common	NovMar.
45.	Chrysopogon aciculatus Trin.	Н	Poaceae	Chorkanta	Common	AugOct.
46.	Chrysopogon lancearius Haines.	Н	Poaceae	Not known	Common	SepOct.
47.	Cissus quadrangularis L.	CL	Vitaceae	Harjora	Common	FebOct.
48.	Cleome viscosa L.	Н	Capparidaceae	Harhura	Common	JulSep.
49.	Clerodendrum petasites S.Moore	S	Verbenaceae	Not known	common	JanMar.
50.	Coccinia grandis (L.) Voigt	CL	Cucurbitaceae	Telakucha	Common	AugOct.
51.	Coix lacryma-jobi L.	Н	Poaceae	Garagra	Rare	SeptOct.
52.	Colocasia esculenta (L.)Schott	Н	Araceae	Kachu	Common	JulyNov.
53.	Commelina benghalensis L.	Н	Commelinaceae	Kanshira	Very common	JulNov.
54.	Corchorus aestuans Herb.Madr.ex Wall.	Н	Tiliaceae	Tita-pat	Less common	JulAug.
55.	Corchorus fascicularis Lam.	Н	Tiliaceae	Jangli-pat	Less common	JulSep.
56.	Costus speciosus (J.Koenig .) Sm.	Н	Zingiberaceae	Not known	Not common	JulSep.
57.	Crotalaria prostrata Rottler.	Н	Fabaceae	Jhunjhuni	Common	SepDec.
58.	Crotalaria retusa L.	Н	Fabaceae	Atasi	Common	Whole year
59.	Crotalaria verrucosa L.	S	Fabaceae	Bon-son	Not common	OctJan.
60.	Curculigo orchioides Gaertn.	Н	Hypoxideae	Kali Musali	Not common	AugNov.
61.	Curcuma aromatica Salisb.	Н	Zingiberaceae	Bon Halud	Rare	MayJun.
62.	Cuscuta reflexa Roxb.	CL	Cuscutaceae	Swarnalata	Less common	OctFeb.
63.	Cyanotis tuberosa (Roxb.) Schult. f.	Н	Commelinaceae	Not known	Less common	JulOct.
64.	Cymbopogon martini Staef.	Н	Poaceae	Not known	Rare	Oct-Dec.
65.	Cynodon dactylon (L.) Pers	Н	Poaceae	Durba	Common	SepFeb.
66.	Cyperus difformis(L.)	Н	Cyperaceae	Not known	Common	AugDec.
67.	Cyperus monocephalus Baker.	Н	Cyperaceae	Not known	Common	JunJan.
68.	Cyperus rotundus Kunth.	Н	Cyperaceae	Mutha	Common	JunJan.
69.	Dactyloctenium aegyptium (L.)K.Richt.	Н	Poaceae	Not known	Common	JulyDec.
70.	Dalbergia sissoo. Roxb.	T	Fabaceae	Sissu	Common	Mar.Aug.
71.	Dendrophthoe falcata Blume	Н	Loranthaceae	Banda	Common	NovMar.
72.	Dentella repens J.R.Forst & G.Forst.	Н	Rubiaceae	Not known	Common	SepFeb.
73.	Desmodium gangeticum (L.) DC.	Н	Fabaceae	Salpani	Common	MayJan.

74.	Desmodium triflorum (L.) DC.	Н	Fabaceae	Kudali		SepApr.
75.	Digitaria ciliaris (Retz.) Koeler.	Н	Poaceae	Makur-jali	Common	AugOct.
76.	Dillenia pentagyna Roxb.	Т	Dilleniaceae	Bon chalta	Rare	MarJun.
77.	Dioscorea alata L.	CL	Diascoreaceae	Khamalu	Not common	July - Oct.
78.	Dioscorea bulbifera L.	CL	Diascoreaceae	Kukuralu	Less common	SepOct
79.	Diospyros melanoxylon Hiem.	Т	Ebenaceae	Kend	Rare	AprJun
80.	Dipterocanthus proatratus (Poir.)	Н	Acanthaceae	Not known	Not common	JunOct.
81.	Drosera burmanni DC.	Н	Droseraceae	Surjasisir	Rare	OctJan.
82.	Echinochloa colona (L.) Link	Н	Poaceae	Not known	Very common	JulOct.
83.	Eclipta prostrata (L.)	Н	Asteraceae	Bhringaraj/ keshute	Common	Whole year
84.	Elephantopus scaber L.	Н	Asteraceae	Hastipod	Rare	SepDec.
85.	Eleusine indica (L.)Gaertn.	Н	Poaceae	Sursuri ghas	Common	AugNov.
86.	Emilia sonchifolia (L.) DC.	Н	Asteraceae	Sadimodi	Less common	NovFeb.
87.	Eragrostis coarctata Stapf	Н	Poaceae	Not known	Common	AugFeb.
88.	Eragrostis tenella Benth.	Н	Poaceae	Sursuri ghas	Common	JulJan.
89.	Eriocaulon quinquangulare L.	Н	Eriocaulaceae	Not known	Common	SeptJan.
90.	Eucalyptus citriodora Hook.	Т	Myrtaceae	Eucalyptus	Common	SepMay.
91.	Eupatorium odoratum L.	Н	Asteraceae	Not known	Common	Nov.Jan.
92.	Euphorbia antiquorum E.Mey.	S	Euphorbiaceae	Teshare monsa	Rare	DecJan.
93.	Euphorbia hirta L.	Н	Euphorbiaceae	Barokarni	Common	Whole year
94.	Evolvulus alsinoides L.	Н	Convolvulaceae	Not known	Common	JulyNov.
95.	Evolvulus nummularius (L.) L.	Н	Convolvulaceae	Not known	Common	Whole year
96.	Ficus benghalensis L.	T	Moraceae	Bot	Common	Apr.Jul.
97.	Ficus hispida L.f.	Т	Moraceae	Dumur	Common	FebMar.
98.	Ficus racemosa Wall.	Т	Moraceae	Jagnya dumur	Not common	AprJul.
99.	Ficus religiosa Decne.ex Miq.	T	Moraceae	Aswathha	Common	AprMay & OctNov.
100.	Fimbristylis teragona R.Br.	Н	Cyperaceae	Not known	Less common	SepJan.
101.	Flacourtia jangomas (Lour.) Raeusch.	S	Flacourtiaceae	Bainchi	Rare	MarMay
102.	Flacourtia indica (Burm.f.)Merr.	Т	Flacourtiaceae	Bainchi	Common	JanMar.
103.	Glinus oppositifolius (L.) Aug.DC.	Н	Aizoaceae	Gima	Common	Jul.Oct.
104.	Globba bulbifera Roxb.	Н	Zingiberaceae	Not known	Not common	AugSep.
105.	Glochidion lanceolarium Voigt.	T	Euphorbiaceae	Not known	Not common	Feb-Mar.
106.	Gloriosa superba L.	CL	Liliaceae	Ulat-chandal	Less common	JunSep.
107.	Gnaphalium luteo-album L.	Н	Asteraceae	Not known	Common	MarJun.
108.	Gomphrena celosioides Mart,	Н	Amaranthaceae	Not known	Common	MarSep.
109.	Grewia hirsute Roxb.	T	Tiliaceae	Kukurbicha	Less common	JulSep.
110.	Gymnema sylvestre (Retz.) R.Br.ex Sm	CL	Asclepiadaceae	Gurmari	Rare	AugOct.
111.	Hedyotis pinifolia Wall.	Н	Rubiaceae	Not known	Not common	JulFeb.
112.	Heliotropium indicum L.	Н	Boraginaceae	Hatisur	Common	MayDec.
113.	Hemidesmus indicus (L.) R.Br.	Н	Asclepiadaceae	Anantamul	Common	AugDec.
114.	Hemigraphis hirta T.Anderson	Н	Acanthaceae	Not known	Rare	AugSept.
115.	Holarrhena antidysenterica (L.) Wall	Т	Apocynaceae	Kurchi	Common	MayAug.

116.	Holoptelea integrifolia (Roxb.)Planch.	T	Ulmaceae	Chhalla	Not common	FebMar.
117.	Hybanthus enneaspermus (L.) F.Muell.	Н	Violaceae	Not known	Common	Whole year
118.	Hygrophila salicifolia (Vahl)Nees in Wall.	S	Acanthaceae	Not known	Not common	AugNov.
119.	Hygrophila auriculata (Schumch.) Heine	S	Acanthaceae	Kulekhara	Very common	SeptFeb.
120.	Hygrophila difformis (L.f.) Blume	S	Acanthaceae	Not known	Not common	SepFeb.
121.	Hygrophila polysperma T.Anderson	Н	Acanthaceae	Not known	Not common	OctFeb.
122.	Hyptis suaveolens (L.) Ooit.	S	Lamiaceae	Bilati tulsi	Not common	NovApr.
123.	Ichnocarpus frutescens Naves.	CL	Apocynaceae	Shyamalata	Common	AugFeb.
124.	Indigofera tinctoria L.	S	Fabaceae	nil	Rare	JanMar.
125.	Ipomoea obscura Guill.	Н	Convolvulaceae	Not known	Common	SepDec.
126.	Ixora arborea Lodd.	Н	Rubiaceae	Not known	Common	Feb-Mar.
127.	Jatropha curcas L.	T	Euphorbiaceae	Bharenda	Not common	MarMay.
128.	Jatropha gossypifolia L.	S	Euphorbiaceae	Lal-bharenda	Not common	JulSep
129.	Justicia diffusa Willd.	Н	Acanthaceae	Not known	Common	JulFeb.
130.	Justicia gendarussa Burm.f.	S	Acanthaceae	Jagat madan	Not common	MarMay.
131.	Lagerstroemia speciosa Pers.	T	Lythraceae	Jarul	Common	MaySep.
132.	Lannea coromandelica (Houtt.)Merr.	T	Anacardiaceae	Jiol	Less common	DecApr.
133.	Lantana camara (L.)	S	Verbenaceae	Not known	Common	Whole year
134.	Leonotis nepetifolia Schimp.ex Benth.	S	Lamiaceae	Not known	Not common	OctFeb.
135.	Leucas cephalotes Sperng.	Н	Lamiaceae	Not known	Common	SepDec.
136.	Lindenbergia macrostachya Benth.	Н	Scrophulariaceae	Basanti	Not common	AugJan.
137.	Lindernia antipoda (L.) Alston	Н	Scrophulariaceae	Not known	Not common	AugMar.
138.	Lindernia ciliata (Colsm.) Pennell.	Н	Scrophulariaceae	Not known	Common	AugDec.
139.	Lindernia crustacea (L.) F.Muell.	Н	Scrophulariaceae	Not known	Common	JunJan.
140.	Lindernia oppositifolia (L.) Mukherjee	Н	Scrophulariaceae	Not known	Common	SepOct.
141.	Lippia geminata Kunth	Н	Verbenaceae	Not known	Not common	MarDec.
142.	Ludwigia adscendens (L.) H.Hara	Н	Onagaraceae	Kesardam	Common	SepJan.
143.	Madhuca indica J.F. Gmel.	T	Sapotaceae	Mahua	Common	MarJun.
144.	Martynia annua (L.)	S	Martyniaceae	Bagh nokh	Less Common	AugOct.
145.	Mazus pumilus (Burm.f.)	Н	Scrophulariaceae	Not known	Less common	SeptFeb.
146.	Mecardonia procumbens Small.	Н	Scrophulariaceae	Not known	Not common	FebApr.
147.	Melochia corchorifolia Wall	Н	Sterculiaceae	Bon-pat	Common	May-Oct.
148.	Merremia tridentata (L.) Hallier f.	Н	Convolvulaceae	Not known	Less common	JulFeb.
149.	Meyna spinosa Roxb.ex.Link.	S	Rubiaceae	Moinakanta	Common	MarMay.
150.	Micrococca mercurialis Benth.	Н	Euphorbiaceae	Not known	Not common	DecFeb.
151.	Mikania micrantha Kunth.	CL	Asteraceae	Not known	Rare	DecJan.
152.	Mimosa pudica Mill.	Н	Mimosaceae	Lajjaabati	Common	AugMar.
153.	Mitragyna Parvifolia Korth.	T	Rubiaceae	Keli kadam	Not common	MayJul.
154.	Mitrasacme alsinoides R.Br.	Н	Loganiaceae	Not known	Common	AugOct.
155.	Mollugo pentaphylla L.	Н	Aizoaceae	Khet papra	Common	SepDec.
156.	Momordica dioica Wall.	CL	Cucurbitaceae	Bon karala	Common	AugOct.
157.	Morinda tomentosa B.Heyne .	T	Rubiaceae	Haridra	Less common	MayJan.

158.	Nicotiana plumbaginifolia Willd.	Н	Solanaceae	Bon-tamak	Rare	JunOct.
159.	Ochna pumila Buch- Ham.ex D.Don	Т	Ochnaceae	Makal	rare	MarJun.
160.	Ocimum americanum Auct, ex Benth.	S	Lamiaceae	Bantulshi	Not common	AugMar.
161.	Ocimum sanctum L.	S	Lamiaceae	Tulshi	Common	OctFeb.
162.	Oldenlandia corymbosa Herb.Madr.ex Wight.&Arn.	S	Rubiaceae	Not known	Common	SepApr.
163.	Oxalis corniculata L.	Н	Oxalidaceae	Amrul	Very common	Oct-Jun.
164.	Paederia scandens (Lour.)Merr.	Т	Rubiaceae	Gandalpata	Less common	SepNov.
165.	Pandanus fascicularis Lam.	S	Pandanaceae	Keya	Less common	AugOct.
166.	Passiflora foetida Vell.	Н	Passifloraceae	Jhumkolata	Common	JulDec.
167.	Pavetta indica L.	CL	Rubiaceae	Not known	Less common	AprAug.
168.	Peltophorum pterocarpum (DC.) Baker ex K.Heyne.	Т	Caesalpiniaceae	Radhachura	Common	JunApr.
169.	Peperomia pellucida Kunth	Н	Piperaceae	Not known	Not common	OctFeb.
170.	Pergularia daemia (Forssk.) Chiov.	Н	Asclepiadaceae	Chagalbati	Common	MayJuly.
171.	Peristrophe bicalyculata Nees.	Н	Acanthaceae	Not known	Not common	SepMar.
172.	Phoenix acaulis Buch-Ham.ex Roxb.	T	Arecaceae	Khejur	Common	Jan-May.
173.	Phyla nodiflora Greene	Н	Verbenaceae	Not known	Less common	AugMar.
174.	Phyllanthus emblica L.	T	Euphorbiaceae	Amlaki	Not commo	FebJun.
175.	Phyllanthus fraternus G.L.Webster	Н	Euphorbiaceae	Bhuin amla	Common	JulyNov.
176.	Phyllanthus reticulatus Lodd.	S	Euphorbiaceae	Panjuli	Not common	SepOct,
177.	Physalis minima L.	Н	Solanaceae	Not known	Less common	AugJan.
178.	Plumbago zeylanica L.	Н	Plumbaginaceae	Chitrak	Not common	AugSep.
179.	Polygala chinensis L.	Н	Polygalaceae	Not known	Common	OctFeb.
180.	Polygonum hydropiper L.	Н	Polygonaceae	Panimarich	Common	MayDec.
181.	Polygonum plebeium R.Br.	S	Polygonaceae	Chemti sak	Less common	JanJun.
182.	Pongamia pinnata (L.)Pierre.	T	Fabaceae	Karanj	Less common	MayAug.
183.	Portulaca quadrifida L.	Н	Portulacaceae	Chotanunia	Very common	Whole year
184.	Pouzolzia zeylanica (L.)Benn.	Н	Urticaceae	Not known	Not common	AugNov.
185.	Pterocarpus marsupium Roxb.	T	Fabeceae	Pia sal	Less common	MarJun.
186.	Rauvolfia tetraphylla L.	S	Apocynaceae	Sarpagandha	Rare	AprOct.
187.	Ruellia tuberosa L.	Н	Acanthaceae	Chatpati	Common	JulDec.
188.	Rungia pectinata Nees.	Н	Acanthaceae	Not known	Common	AugMar.
189.	Saccharum spontaneum L.	Н	Poaceae	Kash	Common	SeptDec
190.	Salmalia malabarica Schott.& Endl.	Т	Bombacaceae	Simul	Common	JAN-Mar.
191.	Sapindus emarginatus Hort.Alger.	Т	Sapindaceae	Ritha	rare	SepDec.
192.	Scoparia dulcis L.	Н	Scrophulariaceae	Bon dhane	Common	JunNov.
193.	Senna siamea (Lam).H.S.Irwin& Bameby	T	Caesalpiniaceae	Minjiri	Common	SepMar.
194.	Senna alata L.	S	Caesalpiniaceae	Dadmardan	Less common	AprMar.
195.	Senna occidentalis (L) Link.	S	Caesalpiniaceae	Kalkasunda	Common	Jul.Apr.
196.	Senna tora (L.) Roxb.	S	Caesalpiniaceae	Not known	Common	Sep.Nov.
197.	Setaria glauca (L.) P.Beauv.	Н	Poaceae	Not known	Less common	JulNov.
198.	Setaria verticillata (L.)P.Beauv.	Н	Poaceae	Dora-byara	Less common	AugNov.
199.	Shorea robusta C.F.Gaertn.	T	Dipterocarpaceae	Sal	Common	FebApr.

Int.J.Curr.Microbiol.App.Sci (2016) 5(6): 973-989

200.	Sida acuta Burm.f.	S	Malvaceae	kureta	Common	AugJan.
201.	Sida cordifolia L.	S	Malvaceae	Swet-Berela	Common	AugNov.
202.	Sida rhombifolia L.	S	Malvaceae	Berela	Common	OctDec.
203.	Smilax macrophylla Griseb.	CL	Smilacaceae	Ramdaton	Common	JulOct.
204.	Solanum sisymbriifolium Lam.	S	Solanaceae	Sad kantikari	Common	July- Oct
205.	Solanum surattense Burm.	S	Solanaceae	kantikari	Less common	Whole year
206.	Solanum torvum BuchHam.ex Wall.	S	Solanaceae	Titabegun	Rare	DecApr.
207.	Sporobolus diander P.Beauv.	Н	Poaceae	Bena-joni	Common	JulNov.
208.	Streblus asper Lour.	Т	Moraceae	Saora	Common	JanMay,
209.	Striga angustifolia (D.Don) Saldanha	Н	Scrophulariaceae	Not known	Rare	SepDec.
210.	Suregada multiflora Baill.	Т	Euphorbiaceae	Not known	Not common	MarMay
211.	Tectona grandis L.f	S	Verbenaceae	Shegun	Common	JulyOct.
212.	Terminalia arjuna (Roxb.ex DC)Wight.& Arn.	Т	Combretaceae	Arjun	Common	AprOct.
213.	Terminalia bellirica (Gaertn.) Roxb.	Т	Combretaceae	Bahera	Rare	MarJan.
214.	Terminalia chebula Retz.	Т	Combretaceae	Haritaki	Rare	AprDec.
215.	Tinospora cordifolia Miers	CL	Menispermaceae	Gulancha-lata	Very common	AugDec.
216.	Tragia involucrata L.	Н	Euphorbiaceae	Bichuti	Common	JanApr.
217.	Tridax procumbens L.	Н	Asteraceae	Not known	Common	Whole year
218.	Triumfetta rhomboidea Lindl.	S	Tiliaceae	Bon okhra	common	AugNov.
219.	Turnera ulmifolia Sesse & Moc.	S	Turneraceae	Not known	Common	Aug-Dec
220.	Uraria picta (Jacq.)Desv.	Н	Fabaceae	Sibjata	Less common	JulOct
221.	Urena lobata L.	S	Malvaceae	Ban-bhenda	Common	SepDec.
222.	Utricularia stellaris L.f.	Н	Lentibulariaceae	Not known	Less common	OctDec.
223.	Vernonia cinerea (L.) Less.	Н	Asteraceae	Not known	Common	Whole year
224.	Wahlenbergia gracilis (G.Forst.) A.DC.	Н	Campanulaceae	Not known	Common	Whole year
225.	Wedelia chinensis Merr.	Н	Asteraceae	Not known	Not common	AprOct.
226.	Zingiber montanum Link ex A.Dietr.	Н	Zingiberaceae	Bon Ada	Not common	AugSep.
227.	Ziziphus mauritiana Lam.	Н	Rhamnaceae	Kul	Less common	AugOct.
228.	Ziziphus oenoplia (L.) Mill.	Т	Rhamnaceae	Shiakul	Common	AugNov.
229.	Zornia gibbosa Span.	Н	Fabaceae	Not known	Common	AugOct.

Abbreviation used : H=Herb, S= Shrub, Cl=Climber, T=Tree, Jan.= January, Feb.= February, Mar.= March, Apr.= April, Jun.=June, Jul.=July, Aug.=August, Sep.=September, Oct.=October, Nov.=November, Dec.=December.

Table.2 Folk medicinal importance of some plant species of Ganpur forest, Birbhum District

Sl. No.	Scientific name of the plants	Ailments	Parts Used	Mode of use
1.	Abrus precatorius L.	Cough, cold, collie pains, anti-tumour	Root, leaf, seed	Root and leaf decoction is act as diuretic, seed extract by boiling is used in nervous disorder and antitumor
2.	Abutilon indicum (L.) Sweet	demulcent, laxative, diuretic, sedative, intestinal worm infestation,	Whole plant	Leaf and fruit is taken orally.
3.	Acacia nilotica Dellile.	dysentery,	bark, leaves,	Bark-juice & leaf-juice is eaten.
4.	Achyranthes aspera L.	Insect poisoning, diarrhoea, diuretic	Leaves paste, root decoction	Leaves paste are applied to the bite place and decoction of root is given to the diarrhoea patient.
5.	Aegle marmelos (L.) Correa.	Chronic dysentery, constipation, dyspepsia, diabetes	Fruit, leaf	Ripe fruit is eaten or un-ripe fruit also been boiled and eaten. Tender leaf juice about 10ml mixed with 2-3 drops of honey is eaten in empty stomach to control diabetes.
6.	Aerva lanata (L.) Juss.ex Schult.	Asthma	Flower with leaf juice	5ml juice with few drops of honey for one month
7.	Agave americana L.	diuretic	root	root-juice is eaten
8.	Alangium salviifolium (L.f.) Wangerin	Hydrophobia	Root	50 gm root crushed are administered on the wound made by dog bite
9.	Albizia lebbeck (L.) Benth.	Arthritis	Seed	Seed-paste is used on the affected site.
10.	Alstonia scholaris (L.) R.Br.	Diarrhea, dysentery, ulcers, sores, rheumatic inflation	Bark, latex	Dried bark is taken for diarrhea, dysentery and latex is used in ulcers, sores and rheumatic inflation.
11.	Alysicarpus monilifer (L.) DC.	Inflammation, pain ,jaundice	Leaf, root	Leaf extract is used as pain reliever, root extract is used for jaundice and pain.
12.	Amaranthus spinosus.L.	Diuretic, abscess, buboes	Root, whole plant	Root crushed are used as diuretic and juice of the whole plant is used in buboes and abscess
13.	Anacardium occidentale L.	Influenza, diarrhoea, Blood pressure	Fruit, bark, seed	Fruit juice is used for influenza, bark decoction is used for controlling diarrhoea, seed is eaten for controlling blood pressure
14.	Andrographis paniculata Nees.	Dyspepsia, liver trouble	Whole plants	one dried small pill made from leaves paste taken in empty stomach
15.	Annona reticulata Vell.	Anthelmintic Anti- dysenteric, Astringent	Fruit, bark	Unripe fruit are eaten, bark-juice is eaten
16.	Argyreia nervosa (Burm.f.)Bojer	Nervous disorder, eczema	Root, leaf	Root is boiled in water and taken a cup of decoction, leaf-paste is applied on eczema.
17.	Aristolochia indica L.	Snake bite, food poisoning in cows	Bark, root juice	one cup juice daily till cure
18.	Asparagus racemosus Willd.	Anti-diarrhoea, diuretic, anti- dysenteric, nutritive	Root	Juice of fasciculate roots or boiled roots are eaten.
19.	Azadirachta indica A.Juss.	Antiseptic, blood purifier, small pox,	Leaf, seed, bark, flower	Leaf-juice 1 tea spoon is eaten or plants are eaten by cooking for blood purifier oil from seed is used as antiseptic .leaf-paste is used in small pox
20.	Barleria cristata Lam.	Cough , swellings	Leaves, roots	Leaf juice 2 tea spoon are taken, Root paste is applied on the swelling site.
21.	Barleria prionitis L.	Fever, respiratory disease, tooth ache	Leaves and bark	Leaf juice are taken for fever and respiratory disease, bark is used to for curing tooth ache
22.	Bixa orellana L.	Purgative, astringent, jaundice	Fruit, seed	fruit is eaten as purgative and astringent, leave juice is taken to cure jaundice
23.	Boerhavia diffusa Engehm.& A.Gray	Laxative, diuretic, expectorant, anaemia, jaundice, skin diseases	Whole plant	Decoction of plant 1-2 tea spoonful is eaten.
24.	Bridelia retusa Spreng.	Astringent, causing infertility	Root, bark	Root pest are taken every alternate day.

25.	Bryophyllum calycinum Salisb.	Kidney & urinary bladder stone, cuts	Plant Juice. Leaf	Plant-juice is eaten till the stone is cleared; leaf- juice is externally use in cuts.
26.	Buchanania lanzan Spreng.	Wound	Root	Root extract is used for wound healing,
27.	Butea monosperma (Lam.) Taub.	Anti-fertility, piles, diarrhoea, dysentery, diuretic	Seed, flower, gum, bark	Seeds and flowers are used as ant fertility, gum is used to control diarrhoea, bark is used in piles and tumours.
28.	Butea superba Roxb.ex.Wild.	Weakness	Root	Root extract is used for mental and physical weakness
29.	Cardiospermum halicacabum L.	Rheumatism, diuretic, nerve diseases	Root	Root-juice is eaten.
30.	Carissa spinarum Lodd.ex.A.DC.	Purgative	Root	Root-paste are eaten.
31.	Cassia fistula L.	Artritis	Fruit	One table spoon powder of fruit is taken orally for 7 days.
32.	Centella asiatica Urb.	Diuretic,blood purifier,leprosy	Leaf,stem	Leaves and stem juice is taken in the empty stomach 5 days at asteach.
33.	Cissus quadrangularis L.	Setting fractured bone, anthelmintic, blood purifier, scurvy	Stem, root	Stem and root paste is used in setting fractured bones, stem juice is used as anthelmintic, blood purifier and in scurvy.
34.	Cleome viscosa L.	chronic rheumatism, ear ache	Seed paste, leaf juice	seed paste are applied on the joint pain, leaf juice is taken for earache
35.	Corchorus aestuans Herb.Madr.ex Wall.	Anaemia, pre delivery trouble of Pregnant women.	Leaf, root.	Leaves' decoction used for treating anaemia; root extract mixed with that of <i>Sida rhombifolia</i> root is taken once daily by pregnant women to relieve from pre delivery trouble.
36.	Corchorus fascicularis Lam.	Ulcer in mouth, impotence	Whole plant	Whole plant is dried and made powder and taken orally
37.	Costus speciosus (J.Koenig .) Sm.	Purgative, anthelmintc.	Rhizome, root	Rhizomes are cooked and eaten as purgative, roots are used as anthelmintic.
38.	Crotalaria prostrata Rottler.	Rheumatism,	Seeds	Seeds are eaten within a banana
39.	Crotalaria verrucosa L.	Skin allergies, Rheumatism	Leaf	Leaf extract is applied to the affected areas
40.	Curculigo orchioides Gaertn.	vitality, vigour and Strength ,anticancer	Root	Root decoction is taken for one month.
41.	Curcuma aromatica Salisb.	Sprains	Rhizomes	Rhizomes paste is used in sprain
42.	Cuscuta reflexa Roxb.	Loose motion in cows	Stem juice	Fed to the cows thrice daily till cure
43.	<i>Dendrophthoe falcata</i> Blume	Wounds, skin diseases, antitumor potential	Arial part, leaf	Paste is applied in the affected site
44.	Desmodium gangeticum (L.) DC.	Anti-tumour	Fruit	Fruit paste applied on tumour
45.	Desmodium triflorum (L.) DC.	Epilepsy	Root	Root extract is given orally
46.	Dillenia pentagyna Roxb.	antitumor	bark	Bark juice is taken with honey.
47.	Dioscorea alata L.	Ulcers, piles, dysentery, syphilis	Tubers, leaves	Tubers are taken raw and the leaves pests are used to prevent the disease.
48.	Dioscorea bulbifera L.	Ulcer, piles, dysentery	Tuber	Dried tubers are powdered and applied on ulcer, also taken to cure dysentery and piles.
49.	Drosera burmanni DC.	Rubefacient action	whole plant	Paste is applied in the affected site
50.	Eclipta prostrata (L.)	Hair tonic, tooth-ache, jaundice, purgative, spleen enlargement	Leaf, plant	Leaf-juice is used as black hair- dye, plant-juice is used in spleen disease, purgative.
51.	Eupatorium odoratum L.	Wounds, cuts	Leaf	Leaf-paste is used in the affected area.
52.	Ficus benghalensis L.	Diarrhoea, dysentery, diabetes, rheumatism	Bark, latex	Infushion of bark is used for Diarrhoea, dysentery, diabetes. latex is used for rheumatism

53.	Flacourtia jangomas (Lour.) Raeusch.	Diuretic, digestive, appetizer, jaundice, spleen enlargement, urine problem	Fruit, bark, root	Fruit is eaten as Diuretic, digestive, appetizer; bark is used for spleen enlargement; root juice is used for urine clear.
54.	Flacourtia indica (Burm.f.)Merr.	Wasp bite	stem & bark paste	Paste is applied in the wound
55.	Gloriosa superba L.	Purgative, anthelmintic, leprosy, piles, gonorrhoea, gout	Root, leaf	Tuber paste is used in leprosy, gonorrhoea purgative, leaf-juice in piles and use to kill lice in hair.
56.	Grewia hirsute Roxb.	Dysentery	Leaf	Leaf-decoction is eaten
57.	Gymnema sylvestre (Retz.) R.Br.ex Sm	Diabetes, expectorant, increasing urine	Leaf, root	5ml leaf-juice daily for one month
58.	Heliotropium indicum L.	Ulcer wound, urticaria, cough, fever	Leaf, root	Leaf-paste are applied locally, leaf-decoction is used in urticaria, root decoction is used in fever and cough.
59.	Hemidesmus indicus (L.) R.Br.	Blood purifier, fever, demulcent, diuretic, skin diseases, syphilis etc	Roots	Roots are put into water overnight and the decoction taken 1 cup daily for a month or root paste 1 tea spoon can be taken for a week./rubbed on skin
60.	Hemigraphis hirta T.Anderson	Jaundice	Whole Plant	Whole Plant with banana root is made a paste and eaten thrice a day for a month.
61.	Holarrhena antidysenterica (L.) Wall	Dysentery	Bark	Bark-juice is eaten.
62.	Hybanthus enneaspermus (L.) F.Muell.	Diuretic, demulcent	Leaf, Root	Decoction of leaf and root is used for the puposes.
63.	Hygrophila auriculata (Schumch.) Heine	Diuretic, jaundice, dropsy	whole plant	Leaf-juice is eaten or plants are eaten by cooking.
64.	Hyptis suaveolens (L.) Ooit.	Itching, cough, cold	Leaf	Leaf-juice is used
65.	Ichnocarpus frutescens Naves.	Diuretic, diabetes, bladder stone	Root	Dried root powder is used one tea spoon daily
66.	Indigofera tinctoria L.	Epilepsy, hydrophobia	Leaf	Leaf extract is used in epilepsy, leaf juice is used in hydrophobia.
67.	Jatropha curcas L.	wounds, cut, toothache etc.	Latex	Latex smeared on the wound, cut, tooth-ache
68.	Jatropha gossypifolia L.	Leprosy, gum-ache	Root, shoot	Roots are made paste and externally apply, shoot extract is used in gum
69.	Lannea coromandelica (Houtt.)Merr.	Skin disease, ulcer, sprain	Bark, Tender leaf and root	Bark is used for skin disease, Tender leaf and root is used for sprain and ulcer.
70.	Leonotis nepetifolia Schimp.ex Benth.	Burns	Seed	Seed is made paste and applied on the burn site.
71.	Martynia annua (L.)	Epilepsy	Leaf, fruit	Two spoon of leaf-juice or fruit-juice is eaten for one week.
72.	Melochia corchorifolia Wall	Dysentery	Leaf	Leaf-decoction is taken
73.	Mimosa pudica Mill.	Infertility	root juice	1 tea spoon juice with pepper for one month
74.	Ochna pumila Buch- Ham.ex D.Don	epilepsy, menstrual complaints, asthma,	Leaf, flower, bark	Flower is dried to make powder and use in epilepsy, leaf and bark paste is used in menstrual problem and asthma.
75.	Ocimum americanum Auct,ex Benth.	Cough, dysentery	Leaf	Decoction of leaves is used.
76.	Ocimum sanctum L.	Cough, cold and diabetes	Leaf, inflorescence	Leaves 8-10 with 2 inflorescence is boiled with ginger and decoction is mixed with 1tea-spoon of honey and eaten in empty stomach.
77.	Oxalis corniculata L.	Appetizer, headache, dyspepsia, piles	Whole plant	Fresh juice of the plant is taken
78.	Peristrophe bicalyculata Nees.	Tuberculostatic, antidote to snake poison	Whole plant	Fresh Plant crushed are eaten with rice infusion
79.	Phyllanthus emblica L.	Dyspepsia, purgative, scurvy , hair tonic	Fruit	Raw fruits are eaten or dried fruits also eaten.

80.	Phyllanthus fraternus G.L.Webster	High bilirubin	plant juice	5ml juice once daily for 10 days in the empty stomach
81.	Physalis minima L.	Diuretic, laxative, spleen disorder	Fruit, leaf	Ripe Fruit and leaf-paste is eaten as laxative and diuretic.
82.	Plumbago zeylanica L.	Diuretic, bile secretion, diarrhea, piles, dyspepsia	Root-bark	Raw root-bark is pasted and used.
83.	Polygala chinensis L.	Anti-inflammatory	Whole plant	Plant paste is taken orally
84.	Polygonum hydropiper L.	Stimulant, diuretic, haemostatic	Root, whole plant	Root paste/dried root powder is eaten diuretic; infusion of plant is used as stimulant, diuretic and haemostatic.
85.	Pongamia pinnata (L.)Pierre.	Rheumatoid arthritis	Seed	Oil is extracted from the seeds and applied on the affected area.
86.	Portulaca quadrifida L.	Hepatic disorders, heart, kidney and bladder diseases	whole plant	Plant is taken as vegetable diet to cure the diseases
87.	Rauvolfia tetraphylla L.	Snake bite, diabetes mellitus	Root juice	10 ml juice is given orally and also apply in the wound
88.	Salmalia malabarica Schott.& Endl.	Gonorrhea,diuretic, astringent	Root, bark ,gum	Root decoction is used for the purposes.
89.	Sapindus emarginatus Hort.Alger.	anti-inflammatory, antipyretic	Seed, fruit	Oil from seed is used as anti-inflammatory, Fruit is used as antipyretic and hair problem.
90.	Senna alata L.	Ringworm	Leaf	Leaf-paste is applied on ringworm.
91.	Senna occidentalis (L) Link.	Purgative, skin diseases, diuretic	Leaf, root, seed	Leaf and root decoction is taken as purgative and diuretic, seed paste is used for skin disease.
92.	Senna tora (L.) Roxb.	Ringworm, eczema , purgative	Leaf, seed	Leaf and seed paste is applied on ringworm and eczema, leaf paste also used as purgative.
93.	Sida acuta Burm.f.	Diuretic, nerve disorder, rheumatism	Leaves, Root	Leaves juice is used for diuretic and mixed with boil oil to make a paste and used in rheumatism, root extract are used in nerve disease.
94.	Sida cordifolia L.	Blood vomiting	root/leaf crushed	one cup of paste during vomiting
95.	Sida rhombifolia L.	Arthritis	Leaf-paste	Leaf-paste is applied on the joints.
96.	Smilax macrophylla Griseb.	Blood dysentery, night wetting	Root juice, leaf juice	1/2 cup juice is taken daily till complete cure, water kept in the leaf for overnight is drunk in empty stomach to stop night wetting.
97.	Solanum sisymbriifolium Lam.	Gastric trouble	Fruit	Fruit juice is eaten
98.	Solanum surattense Burm.	Chronic fever,scabies,skin diseases prolong .mense problem	Leaf, whole plant	Boil leaf in water and eaten ½ cup daily
99.	Solanum torvum Buch Ham.ex Wall.	Liver enlargement, diuretic, expectorant, sedative ,toothache	Plant body, fruit, seed	Plant juice is used as expectorant, diuretic ,sedative, fruit decoction is used in live enlargement, cough and seed -fumes is inhaled for curing toothache.
100.	. <i>Terminalia arjuna</i> (Roxb.ex DC)Wight.& Arn.	hypertension ,cirrhosis of liver	bark	dried bark is powdered and is used
101.	. Terminalia bellirica (Gaertn.) Roxb.	Astringent, diuretic, dropsy, purgative	Fruits, bark	Fruits are mixed with dried myrobalan and taken as an astringent, purgative, bark juice is used for diuretic
102.	. Terminalia chebula Retz.	Cough, Laxative,ulcer,wounds,diuret ic,cardio-tonic	Fruit	Dried fruits are crushed and taken. Fruits are put into 200 ml water overnight and decoction is taken
103.	. Tinospora cordifolia Miers	Fever, jaundice	leaves, stem	stem juice is given to high fever and jaundice
104.	. Tragia involucrata L.	Spleen enlargement, guinea worms	Fruit, root	2-3Fruit paste is eaten for spleen enlargement, root paste is eaten one tea spoon for guinea worm
105.	. <i>Triumfetta rhomboidea</i> Lindl.	Diabetes	Whole plant	Dried plants are taken orally.
106.		Hysteria	Leaf	Leaf paste is applied on whole body

107.	Urena lobata L.	Diuretic	root	Roots dried and crushed and used
108.	Vernonia cinerea (L.) Less.	Indigestion	Leaf	Leaf-juice is used
109.	Zingiber montanum Link ex A.Dietr.	Diarrhoea, stimulant	Rhizomes	Rhizomes paste is used in diarrhoea and as stimulant
110.	Ziziphus mauritiana Lam.	Flatulence	leaf paste	paste rubbed on abdomen
111.	Ziziphus oenoplia (L.) Mill.	Dysentery, uterus infection	Stem bark	Decoction of bark is used for dysentery and uterus infection
112.	Zornia gibbosa Span.	Dysentry,	Seed	Seed decoction is used forpreventing Dysentry

Table.3 Eleven dominant families of flowering plants of Ganpur forest:

Sl.No.	Family	Genera	Species
1	Poaceae	15	16
2	Fabaceae	11	15
3	Acanthaceae	9	14
4	Euphorbiaceae	8	12
5	Asteraceae	11	11
6	Rubiaceae	11	11
7	Scrophulariaceae	6	9
8	Caesalpiniaceae	3	7
9	Lamiaceae	5	6
10	Apocynaceae	5	5
11	Verbenaceae	5	5
T	OTAL	89	111

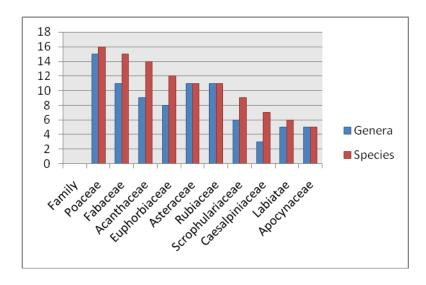
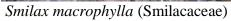


Figure.1 Ten dominant families of flowering plants

Photographs of plants and forest







Coix lacryma-jobi (Poaceae)



Buchanania lanzen (Anacardiaceae)



At Gonpur Forest

Table.4 Life form composition of Ganpur forest

Sl.No.	Lifeform	Total Number of Taxa	%
1	Herbs	116	50.66
2	Shrubs	43	18.34
3	Trees	54	24.02
4	Climbers	16	6.99
Total		229	

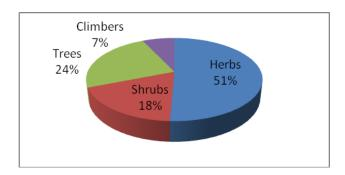


Figure.2 Life form composition of Ganpur Forest

Table.5 Statistics of the floristic composition of Ganpur forest

Group	Families		Gene	Genera		Species	
	No.	%	No.	%	No.	%	
Dicotyledons	70	86	154	84	193	84	
Monocotyledons	11	14	30	16	36	16	

Among these the following plant species are gradually became rare due to rapid deforestation caused by over harvesting and exploitative trade of medicinal plants in the forest, like *Gloriosa superbaL*. (Liliaceae), *Gymnema sylvestre* R.Br. (Asclepiadaceae), *Curculigo orchidioides* Gaertn. (Hypoxideae), *Aegle marmelos* (L.) Corr. (Rutaceae), *Buchanania lanzan* Spreng. (Anacardiaceae), *Dioscorea bulbiferaL*. (Dioscoreaceae), *Phyllanthus emblica* L. (Euphorbiaceae), *Plambago zeylanica* L.(Plumbaginaceae), etc.

The present investigation has recommended to conclude that among the 229 plant species most dominating species

belong to Poaceae family and dominating trees in the Ganpur forest are Shorea Gaertn.f. (Dipterocarpaceae), robusta Madhuca indica J.F.Gmel. (Sapotaceae), *Terminalia* bellerica Roxb. (Combretaceae), Acacia and auriculiformis (Mimosaceae). Among the collected species 112 species recognized as medicinally important to the villagers and those species gradually became threatened.

The study also concludes that the persistency of the ethnomedicine practices in the surrounding villages of the forest is still dependent on indigenous knowledge for their health care that are providing a

cheaper and accessible alternative to the high cost pharmaceutical remedies. Ethnomedicinal knowledge of the tribal people of the surrounding areas of the forest are very rich but it has also been noticed that only the aged people are able to describe the mode of use of the traditional plant medicine. Therefore, it can be concluded that the young generations are not interested to cultivate the indigenous knowledge of preparing medicine from different plants. So, it is a great threat for nature to maintain the balance and well for biodiversity as as conservation of the different plant species. The tribes who depend on forest wealth are the real custodians that safeguard the now. medicinal plants till deforestation caused by over harvesting and exploitative trade of medicinal plants has significantly reduced the availability of the medicinal plants in the forest. Local healers and healers from neighbouring state Jharkhand is identified as one of the major threats to vegetation and flora of the forest.

The main purposes of the study was to document and to prepare a database for the use of the plant species in the forest as well as the diversity of the forest. Now it is very much necessary that the Government should take an important role to nurture the traditional knowledge of preparation ethno-medicine from plants for different diseases, and then only it will be possible to save lots of plant species for future benefit of the nation.

Acknowledgements:

The authors are thankful to the tribal guru Jatha Soren,Sibu Mardi and others, the villagers, the Bit Officer Mr.Pradip Kumar Kundu of Ganpur Forest Range,Birbhum,West Bengal, and the

Department of Botany, Visva-Bharati, who co-operated to carry out the present investigation of works. Thanks are also to the Head, Department of Botany for necessary laboratory facilities.

References

- Baily,L.H. (1949).Manual of cultivated plants.ed.2,New York.
- Basak, R. K. and Guha Bakshi, D. N. (1977): Floristic studies on the lower Ganga plain of the state of West Bengalpresent status and future strategies. *Bull. Bot. Surv. India* 19:42-55.
- Basak, R.K. (1979): Some noteworthy plants from Birbhum district, West Bengal. *Indian For*. 105(6):471-481.
- Basak, R.K. (1968): A note on the distribution of some plants in Birbhum district, West Bengal, *Bull.Bot Surv.India* 10:254-257.
- Basak,R.K. (1975) :Flora (communicated by the Botanical Survey of India) in D.Majumder Ed. West Bengal District Gazetteer: Birbhum; 40-47,Calcutta.
- Basak,R.K. (1979): Some noteworthy plants from Birbhum district ,West Bengal,*Indian forester*;105(6),477-481
- Bor, N.L. (1953). Manual of Indian Forest Botany.Oxford University Press. London.
- Bor, N.L. (1960). Grasses of Burma, Ceylon, India and Pakistan (excluding Bambuseae). London.
- Champion, H.S. and Seth, S.K. (1968). A revised survey of forest types of India. Dehradun, India: Manager of publication.
- Chopra,R.N., Nayar,S.L. and Chopra,I.C. (1956).Glossary of Medicinal Plants. C.S.I.R. New Delhi.
- Datta, B.D. and Mandal, S. (1998). A contribution to the forest trees of Birbhum district, W. B. (India). *J. Econ. Taxon. Bot.* 22(3): 537-545.
- Guha,B.P. (1968): An account of the floristic survey of Birbhum district(West Bengal) I (Rananculaceae-Moringaceae), Bull.Bot.Soc.Bengal 22:109-121.I fig. 166 spp. listed.

- concise introd. chapter.
- Guha, B.P. (1971): Grasses and sedges of Birbhum (West Bengal) *Bull. Bot. Soc. Bengal* 25:5-18
- Hooker, J.D. (1872-97). The Flora of British India.7 vols. London.
- Jain, S.K (1991). Dictionary of Indian Folk Medicine and Ethnobotany. Deep Publication,New Delhi.
- Jain, S.K and Rao, R.R, (1977). A Hand Book of Field and Herbarium Methods, *Todays & Tomorrows Publication*, New Delhi.
- Jain, S.K. (1981). Glimpsesn of Indian Ethno-Botany.Oxford and IBH Publishing
- Lawrence, G.H.M. (1951). Taxonomy of Vascular Plants, Macmillan Company, New York.
- Linnaeus, C. (1753). Species Plantarum. Vols.2. Stockholm (Facsimile ed.London,1957-1959).
- Maity, G.G. and D.N.Guha Bakshi. (1981), Invasion of Exotic Weeds in West Bengal since 1903. Dicotyledons and Monocotyledons *J.Econ.Tax.Bot.*2:1-21.
- Majee, S., Mondal, S. and Mandal, S. (1998).

 Observations on the plant wealth of Purulia district, West Bengal with reference to aerobiology. Environm. Ecol. 16(3):501-513.
- Manilal,K.S. and Sivarajan, V.V. (1982). Flora of Calicut. Bishen Singh Mahendra pal Singh; Dehra Dun, India. Mukhopadhayay,C.R. (1987): Aquatic and

- semi-aquatic plants of Birbhum district, West Bengal. *J.Econ. Tax. Bot.* 9910:230-238.
- Nayar ,M.P. (1987).In situ conservation of wild flora resources. Bull.Bot. Surv. India. 29:319-333.
- Rahman, C.H and Mandal, S. (1999).New records of some exotic plant species from Birbhum district,West Bengal. *Indian Journal of Applied and Pure Biology* 14(2) 150-156.
- Rahman, C.H, Ghosh, A. and Mandal, S. (2008). Studies on ethnomedicinal uses of plants by the tribals of Birbum district, West Bengal. *Indian Journal of Environment and Ecoplanning* 15(1-2)71-78.
- Sahu, S.C., Dhal, N.K. and Mohanty R.C. (2012):Tree species diversity, distribution and population structure in a tropical dry deciduous forest of Malygiri hill ranges, Eastern India. *Tropical Ecology* 53(2),163-168.
- Santapau, H. (1955). The Botanical Collectors Mannual: a handbook. New Delhi.
- Sanyal, M.N. (1994). Flora of Bankura district, West Bengal, Bishen Sing Mahendra Pal Sing, Dehra Dun, India.
- Takhtajan, A. (1969). Flowering Plants-origin and dispersal, Smithsonian Institute Press, Washington.
- Varma, S.K. (1981). Flora of Bhagalpur (Dicotyledons). Today and Tomorrow's Printers and Publishers; New Delhi, India.

How to cite this article:

Nisith Ranjan Sarkar, Subrata Mondal and Sudhendu Mandal. 2016. Phytodiversity of Ganpur forest, Birbhum district, West Bengal, India with reference to their medicinal properties. *Int.J. Curr. Microbiol. App. Sci.* 5(6): 973-989.

doi: http://dx.doi.org/10.20546/ijcmas.2016.506.104